
PM8 SF Hook-on panel

Self-supporting panel, straight sides and square edges, fire-resistant, Omega bandraster



- Designed to be installed on an exposed grid.
- Panels contain straight raised ends (BRD) and hooks
- for installing on different bandraster carriers and creating partitions.
- Panels feature reinforced longitudinal edges for greater mechanical strength.

Key product features

Safety: 30-minute fire resistance (France and Belgium) Safety: hooks to prevent panels from falling if completely opening a ceiling frame

Acoustics: high degree of correction, absorption factor α_w up to 1 **Opening:** wide access to the plenum

Ideal for: office spaces and lobbies with fire resistance needs

Related systems

WALL TO WALL SUSPENDED CEILINGS Ceiling on bandrasters (for partitioning) Self-supporting panel on Omega bandraster system, fire-resistant PM8 SF Hook-On [PLAFOMETAL-SC-130]

Characteristics and performance



Light reflection

Up to 87%



Straight sides and square edges Ends: hooks + BRD only



Acoustics

 α_w up to 0.80 with the ALPHA range α_w up to 1 with the ALPHA PLUS range



Indoor air quality

Class A+ for all these products: Non-perforated

- In the ALPHA range
- In the ALPHA PLUS range, with a specific mineral wool pad in thin plastic film



Verified EPD available in the INIES database (www.inies.fr)

Colors ·

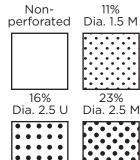
- White 137 (≈ RAL 9003) Polyester prepainted
- Metallic Gray (RAL 9006) Polyester prepainted on request

10%

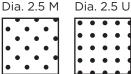
Perforations

. . . .

Scale 1:2







12%



Reaction to fire (according to EN 13501-1) Euroclass A1 for these products:

- Prepainted non-perforated Prepainted in the ALPHA range
- Euroclass A2-s1,d0 for these products: Non-perforated powder post-painted
- Powder post-painted in the ALPHA range
- In the ALPHA PLUS range



Fire resistance

France: 30-minute fire resistance performance pursuant to the test described in Section 2.5 of Appendix 1 in the French Regulation of March 22, 2004, meeting applicable French fire regulations for shared-use corridors inside high-rise buildings. Products must be installed in compliance with the applicable fire classification report and appendices. Contact us.

Belgium: 30-minute fire resistance performance pursuant to the test defined in the Belgian NBN 713-020 standard, meeting applicable fire regulations for escape routes, public-access areas and collective kitchens. Products must be installed in compliance with the applicable fire classification and test reports. Contact us.

180 RAL colors available on request Polyester powder post-painted

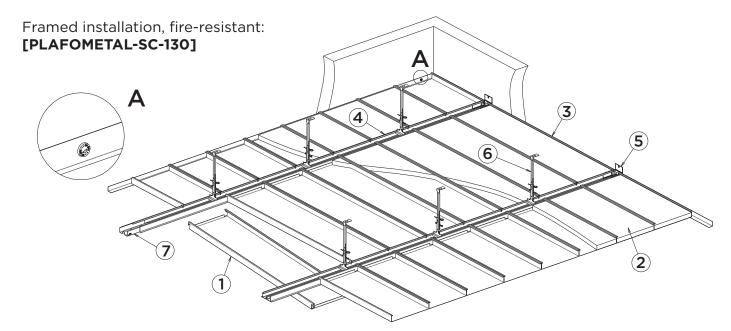
Dimensions & Packing

Dimensions (mm)							
Width	300						
Length	On request. Recommended dimensions between 900 and 2,420 mm (maximum in the classification report) 43.5 2,420						
Height							
Self-supporting capacity							
Packaging*							
Units/pack	6						
m²/pack	4.32						
Packs/pallet	21						
Weight (gross kg/pack)	26						

Non-perforated steel panel only (thickness 0.6 mm) * For a length equal to the self-supporting capacity



CE marking (according to EN 13964) DoP no.: 0007-200



	No.	Illustration	Article code	Component	Sales unit	Billing unit	Quantity (in billing units)	
	1		Contact us	PM8 SF Hook-on panel (BRD)	Pack	m²	1	
	2		Contact us	Additional acoustic component	/	m²	1	
OR	3	L	Contact us	Wall angle 30 x 30 mm* leng. 3 m, thickness 0.8 mm	Pack (30 units)	lm	 Depending on the perimeter 	
	3	L	V810BA	Wall angle with hemmed edges 30 x 30 mm* leng. 3 m, thickness 0.8 mm	Pack (30 units)	Im		
OR	4		8131431	Hollow joint rail leng. 3.6 m	Pack (8 units)	lm	1 Bandraster center spacing (Im)	
	4		D5180B	Bandraster leng. 3.6 m	Pack (8 units)	lm		Per m ²
	5		RC100/25	Wall connector for bandrasters	Pack (25 units)	Unit	Den en dien en the levent	
	5		8200652	Wall connector for hollow joint rails	Pack (25 units)	Unit	Depending on the layout	
	6	le se	Contact us	Nonius hanger*	Pack (100 units)	Unit	1 Bandraster center spacing (Im) x 0.75	
OR	7		Contact us	Omega bandraster splice	Pack (25 units)	Unit	1 Bandraster center spacing (Im) x 3.6	
	7		Contact us	Hollow joint bandraster splice	Pack (25 units)	Unit		

* to be installed with specific center spacings and fixings (not supplied) according to the classification report

Installation according to DTU 58-1 and the classification report

PLAFOMETAL

Framed installation: for a fire-resistant installation, refer to the "PM8 SF Hook-on" installation guide and always consult the fire classification report available on request.

Removal: by lifting the panel in the grid.

Cut-outs: the ceiling should not support any loads other than its own weight. For further details, refer to the installation guide or contact us.

31